

# **TRUSSVILLE CITY**

SCHOOL SYSTEM SNAPSHOT: 2020 EDITION\* 113 N. Chalkville Road | Trussville, AL 35173 | (205) 228-3017

Superintendent Board Members Dr. Patricia Neill

Kathy Brown, Stan Garrett, Kimberly S. DeShazo, Mark Sims, Dr. Stephen M. Ward

### By the Numbers

	Schools <sup>1</sup>	5
<b>V</b>	Students/ADM <sup>2</sup>	4,602
×	Free & Reduced Lunch	8%
	Community Eligibility Program	5%
	Number of Route Buses <sup>3</sup>	59 47%
	Students Bused	
<b>Å</b>	Full-Time Employees	545 285
	Principals/ Assistant Principals	14
	Counselors	9
	Librarians	5
	Other Certified Employees	13
	Support Personnel	219
<sup>1</sup> Schools	with enrollment, including Alternative and Career Technical Ec	lucation

<sup>2</sup> Average Daily Membership

- <sup>3</sup> Data collected in FY16 and used for FY18 funding
- <sup>4</sup> Percent of school system bus fleet renewal eligible for state funding
- <sup>5</sup> Calculation excludes Transportation Fleet Renewal and Public School Fund Capital Outlay
- <sup>6</sup> 2017-2018 NEA Rankings of the States

\$3,487,252 2.43\$ Cost of One Month's Number of Months **Operation**<sup>5</sup> **Reserve Balance Compare Your School System Total Per-Pupil Expenditures (PPE)** TRUSSVILLE CITY \$10,120 ALABAMA AVERAGE \$9,901 ALABAMA LOWEST SYSTEM \$5,913 \$13,445 ALABAMA HIGHEST SYSTEM UNITED STATES AVERAGE<sup>6</sup> \$12,602 **Trussville City Per Pupil Expenditures** Federal PPE Rank \_\_\_\_\_ 132 State PPE Rank \_\_\_\_\_ 112 Local PPE Rank \_\_\_\_\_ 10

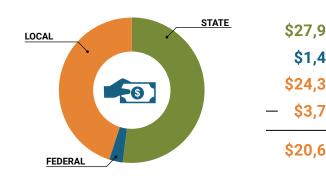
Per Pupil Expenditures among 137 systems

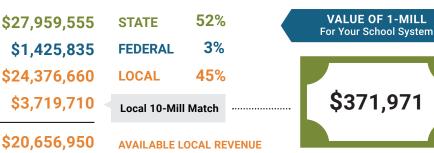
OVERALL SYSTEM RANK 49

\* THIS REPORT INCLUDES FISCAL YEAR 2018 DATA

### **School System Revenue**

### How was your school system funded?<sup>1</sup>





## **School System Spending**

### How did your school system spend state & local dollars?

Salaries

Benefits

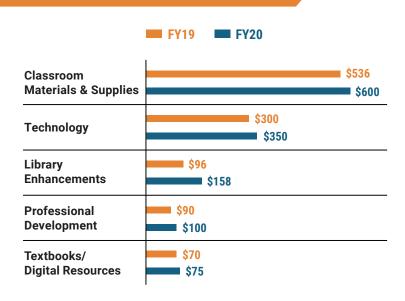
Non-Personnel Operations

	STATE SPENDING <sup>2,3</sup>	LOCAL SPENDING <sup>2</sup>	STATE Salaries	LOCAL Non-Personnel Operations
Salaries	\$19,536,819	\$6,137,514	Benefits	
Benefits	\$7,583,845	\$2,188,580		
Non-Personnel Operations	\$1,131,119	\$7,739,728	Non-Personnel	
TOTAL	\$28,251,783	\$16,065,822	Operations	
Revenues and expenditures m	ay contain nominal variances		Only 4% of s	state funding goes

<sup>2</sup> Does not include debt service or capital outlay

<sup>3</sup> Includes 10-mill match









<sup>4</sup>These one-time supplemental funds may be used for repairs and deferred maintenance, classroom instructional supplies, insurance for facilities, transportation, technology and school safety measures.

## System Debt

#### TOTAL DEBT<sup>5</sup> \$27,388,493

DEBT PER STUDENT \$5,952

<sup>5</sup> The debt totals in system audit reports may differ due to audit adjustments

43 South Jackson Street Montgomery, Alabama 36104

1-800-562-0601 | AlabamaSchoolBoards.org

У @AlaSchoolBoards 🛛 f Facebook.com/AlabamaSchoolBoards



Sally Smith, J.D. **Executive Director** 

Lissa Tucker, J.D. Director of Government Relations